

## **Lewis's Scottish Adventure**



Halò, I'm Lewis the Highland bull.
I'm new to the farm and I can speak Gaelic!

Do you want to learn some words in Gaelic (you say *Gall-ick*)? Explore the museum with me and discover some Scottish traditions on the way.

## Let's begin at the rope twisters across from the *Study Store*

Design your own rope twister below!

**Fun Fact!** Each rope twister design has a different shape.

Head to the Land Gallery

Can you spot the heart-shaped bannock spade?

There are three more around the museum – tick off each one you can find.

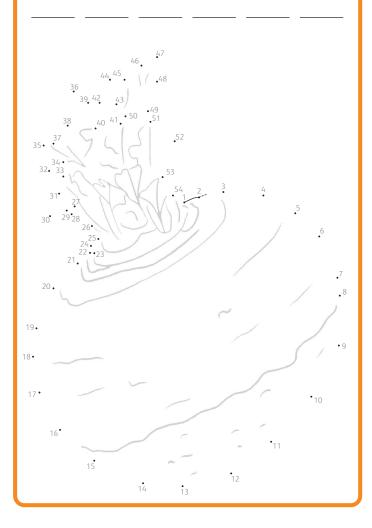




The farmer at my old farm used a seed horn for planting seeds of a certain vegetable.

Can you find the seed horn in the *Land Gallery*?

Complete the dot to dot to reveal which vegetable!



## Head to the People Gallery

Fancy doing a sword dance? Can you find the Highland Games Poster? Try and copy the moves of the dancers in the poster.





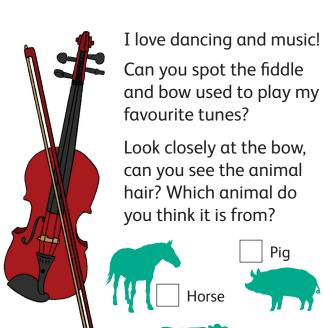
THE HIGHLAND GAMES





The
Gaelic word
for dancing is
dannsa (say
dan-sa).

Have a go at a highland sword dance, but try not to touch the swords with your feet!



## Find the *Tools Gallery*




Can you spot the spinning wheel?

The Gaelic word for wool is **clòimh** (say *cloy*).

These are used to spin the fleece from the sheep to make wool.

Draw in the missing parts.



Can you remember some of the Gaelic words we learned today? Let's finish by saying goodbye – mar sin leat (say mar-shin-lat).